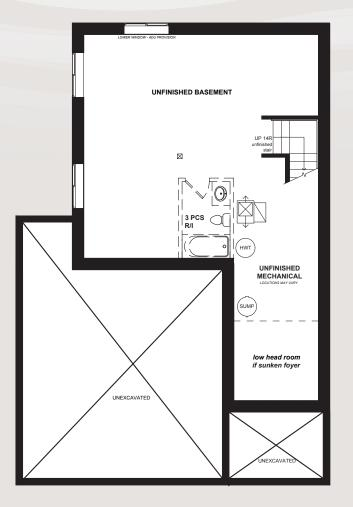


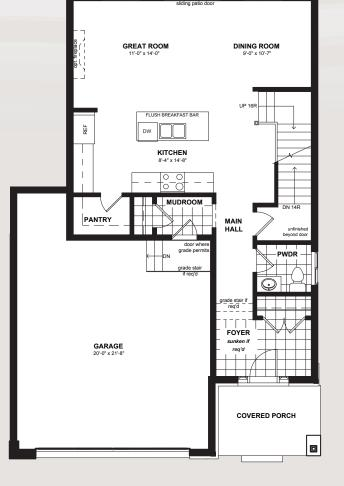
ELEVATION C

Actual usable floor space may vary from the stated floor area. Plans and elevations are artist's renderings and may contain options which are not standard on all models. Dunsire Homes Inc reserves the right to make changes to these floorplans, specifications, dimensions and elevations without prior notice and without compensation. Stated dimensions and square footages are approximate and should not be used as representation of the home's usable floor space or actual size. Any square footage of a single-family home or a multi-family home that is stated herein is approximate only, may vary from time to time, and remains subject to change without notice or compensation





UNFINISHED BASEMENT



MAIN FLOOR

814 SQ.FT





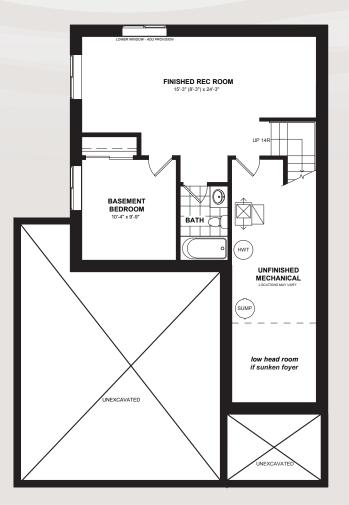


1,003 SQ.FT

DUNSIRE EST. DEVELOPMENTS 2010

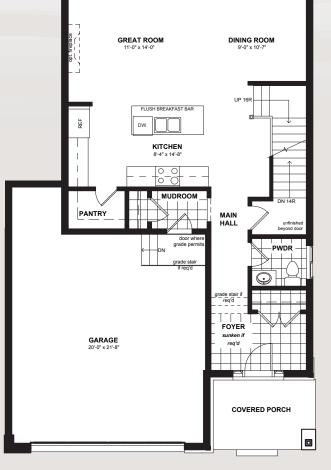
www.Dunsire.com

these floorplans, specifications, dimensions and elevations without prior notice and without compensation. Stated dimensions and square footages are approximate and should not be used as representation of the home's usable floor space or actual size. Any square footage of a single-family home or a multi-family home that is stated herein is approximate only, may vary from time to time, and remains subject to change without notice or compensation



FINISHED BASEMENT

859 SQ.FT





814 SQ.FT



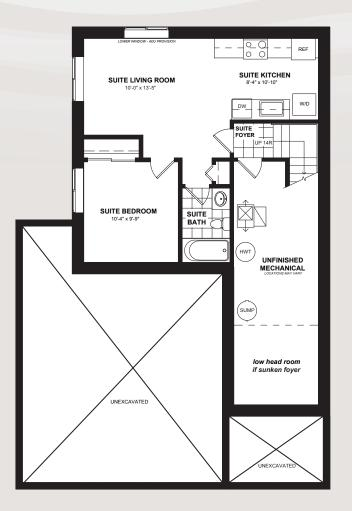




1,003 SQ.FT



www.Dunsire.com



SECONDARY SUITE

859 SQ.FT





MAIN FLOOR

814 SQ.FT





BEDROOM 3

9'-10" x 10'-0

BEDROOM 2

14'-1" x 10'-0"

PRIMARY BEDROOM

15'-10" x 11'-0"

SECOND FLOOR

1,003 SQ.FT

MAIN

BATH

glass shower

 \odot

NSUIT

UPPER HALL

WIC

www.Dunsire.com